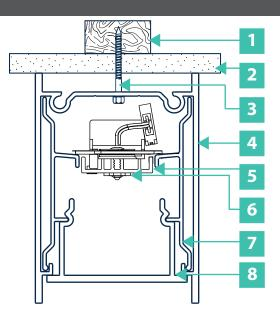
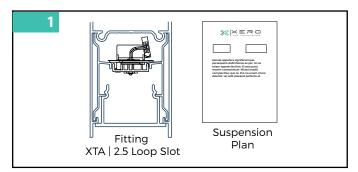
XTA | 2.5 LOOP SURFACE MOUNTING X



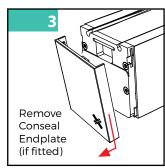
INSTALLATION INSTRUCTION

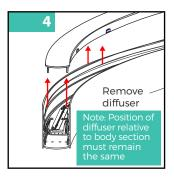
- 1 Beam or support
- 2 Ceiling
- **Fastener** 3
- Profile wall
- 5 Geartray
- Light engine
- 7 Inner sleeve
- Diffuser

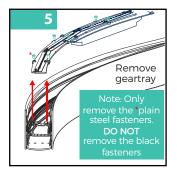


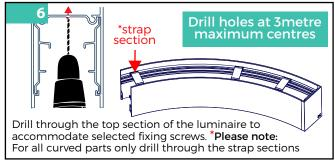


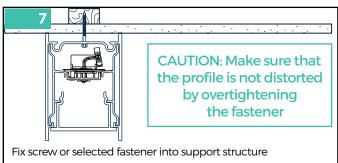
Determine mounting location

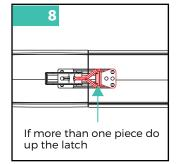


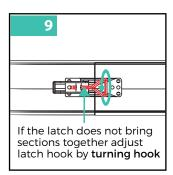


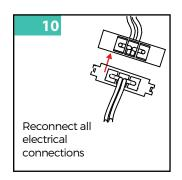


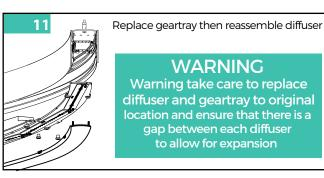












If more information is required please contact you local representative by going to xerolighting.com/contact or email us at headoffice@xerolighting.com

